Bluefriars Trustee Meeting

Treasurer's Report

23rd April 2024

Accounts

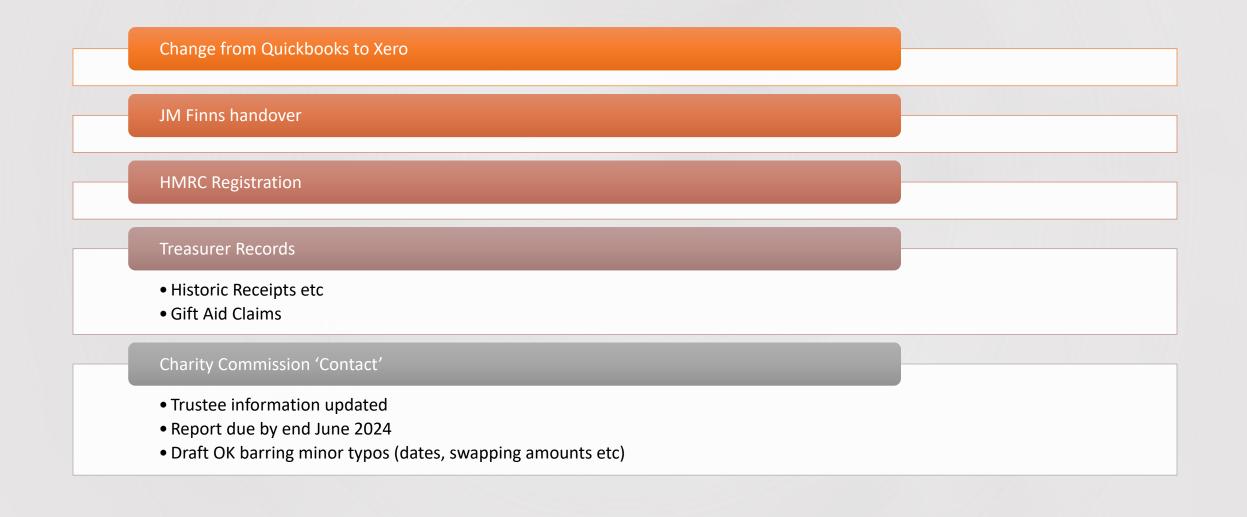
Administration Issues

Correction to draft accounts for year ending 31/8/2023

Matters arising

Last 5 years for context

Account Administration



Pala	nco Shoot				
Balance Sheet					
As of August 31, 2023					
		Total			
	As of	Aug 31, 2023	As of Aug 31, 2022 (PY)		
Fixed Asset					
Non-Current Assets					
Investment Portfolio		209,246.29		234,021.47	
Total Non-Current Assets	£	209,246.29	£	234,021.47	
Total Fixed Asset	£	209,246.29	£	234,021.47	
Cash at bank and in hand					
CafCash Account (4739)		11,630.49		1,679.54	
CafCash Account MCSBC DOR (2985)		32.67		232.64	
Investment Portfolio - Income Account		5,155.33		3,399.69	
Total Cash at bank and in hand	£	16,818.49	£	5,311.87	
Debtors					
Receivables		986.84			
Total Debtors	£	986.84	£	0.00	
Net current assets	£	17,805.33	£	5,311.87	
Creditors: amounts falling due within one year					
Current Liabilities					
VAT Control		0.00		0.00	
Total Current Liabilities	£	0.00	£	0.00	
Total Creditors: amounts falling due within one year	£	0.00	£	0.00	
Net current assets (liabilities)	£	17,805.33	£	5,311.87	
Total assets less current liabilities	£	227,051.62	£	239,333.34	
Total net assets (liabilities)	£	227,051.62	£	239,333.34	
Charity funds					
Opening Balance Equity		210,256.32		210,256.32	
Retained Earnings		6,759.27		-11,630.79	
Unrealised gain on investments		15,654.46		22,317.75	
Surplus/(Deficit)		-5,618.43		18,390.06	
Total Charity funds	£	227,051.62	£	239,333.34	

Monkton Bluefriars Charitable Trust					
Balance Sheet As of August 31, 2023					
	Total				
	As of Aug 31, 2023	As of Aug 31, 2022 (PY)			
Fixed Asset					
Non-Current Assets					
Investment Portfolio	209,246.29	234,021.47			
Investment Portfolio - Income Account	-5,155.33				
Deposit Account	-3,836.38				
Execution Only	12,203.22				
Total Non-Current Assets	£ 212,457.80	£ 234,021.47			
Total Fixed Asset	£ 212,457.80	£ 234,021.47			
Cash at bank and in hand					
CafCash Account (4739)	11,630.49	1,679.54			
CafCash Account MCSBC DOR (2985)	32.67	232.64			
Barclays Account	1,525.44				
Investment Portfolio - Income Account	5,155.33	3,399.69			
Deposit Account	3,836.38				
Total Cash at bank and in hand	£ 22,180.31	£ 5,311.87			
Debtors					
Receivables	986.84				
Gift Aid Sep 20-Aug 23	8,568.00				
Total Debtors	£ 9,554.84	£ 0.00			
Net current assets	£ 31,735.15	£ 5,311.87			
Creditors: amounts falling due within one year					
Current Liabilities					
VAT Control	0.00	0.00			
Total Current Liabilities	£ 0.00	£ 0.00			
Total Creditors: amounts falling due within one year	£ 0.00	£ 0.00			
Net current assets (liabilities)	£ 31,735.15	£ 5,311.87			
Total assets less current liabilities	£ 244,192.95	£ 239,333.34			
Total net assets (liabilities)	£ 244,192.95	£ 239,333.34			
Previous totals	£ 227,051.62	£ 239,333.34			
Change	£ 17,141.33	£ -			
	2 17,141.00				

Monkton Bluefriars	Chai	ritable Trust		
Balance	Shee	ŧ		
As of August	31, 202	23		
	Total			
	As	of Aug 31, 2023	As of <i>i</i>	Aug 31, 2022 (PY)
Fixed Asset				
Non-Current Assets				
Investment Portfolio		212,457.80		234,021.47
Total Non-Current Assets	£	212,457.80	£	234,021.47
Total Fixed Asset	£	212,457.80	£	234,021.47
Cash at bank and in hand				
CafCash Account (4739)		11,630.49		1,679.54
CafCash Account MCSBC DOR (2985)		32.67		232.64
Investment Portfolio - Income Account				3,399.69
Investment Portfolio - Cash Account		8,991.71		
Total Cash at bank and in hand	£	20,654.87	£	5,311.87
Debtors				
Barclays Account		1,525.44		
Gift Aid Sep 20-Aug 23		8,536.00		
Receivables		986.84		
Total Debtors	£	11,048.28	£	0.00
Net current assets	£	31,703.15	£	5,311.87
Creditors: amounts falling due within one year				
Current Liabilities				
VAT Control		0.00		0.00
Total Current Liabilities	£	0.00	£	0.00
Total Creditors: amounts falling due within one year	£	0.00	£	0.00
Net current assets (liabilities)	£	31,703.15	£	5,311.87
Total assets less current liabilities	£	244,160.95	£	239,333.34
Total net assets (liabilities)	£	244,160.95	£	239,333.34
Charity funds				
Opening Balance Equity				210,256.32
Opening Balance (PY)		239,333.34		-
Retained Earnings		· ·		-11,630.79
Unrealised gain on investments(loss)		1,488.55		22,317.75
Surplus/(Deficit)		3,339.06		18,390.06
Total Charity funds	£	244,160.95		239,333.34

Balance Sheet

The Monkton Bluefriars Charitable Trust As at 31 August 2023

	31 AUG 2023	31 AUG 2022
Current Assets		
Cash at bank and in hand		
CafCash Account	11,630.49	1,679.54
DOR	32.67	232.64
JM FINN Cash Account	8,991.71	22,389.36
Total Cash at bank and in hand	20,654.87	24,301.54
Accounts Receivable	11,048.28	-
JM Finn Share Portfolio	212,457.80	215,031.80
Total Current Assets	244,160.95	239,333.34
Net Current Assets (Liabilities)	244,160.95	239,333.34
Total Assets less Current Liabilities	244,160.95	239,333.34
Net Assets	244,160.95	239,333.34
Value of the Charity		
Current Year Earnings	4,827.61	-
Retained Income	239,333.34	239,333.34
Total Value of the Charity	244,160.95	239,333.34

Financial Activities

The Monkton Bluefriars Charitable Trust For the year ended 31 August 2023

	2023
Income	
Dividend & Interest Income	3,635.24
Donations and legacies	8,901.90
Gift Aid	8,536.00
Interest Income	82.75
Other Revenue	986.84
Unrealised Gains(losses)	1,361.55
Total Income	23,504.28
Grants	
Grants to GB athletes	1,443.18
Grants to Monkton Combe School - Equipment	11,586.84
Grants to Monkton Combe School - non equipment	2,918.58
Total Grants	15,948.60
Gross Profit	7,555.68
Administrative Costs	
Advertising & Marketing	143.88
Audit & Accountancy fees	871.23
Bank Fees	120.00
General Expenses	174.25

IT Software and Consumables

Total Administrative Costs

Unreceipted or Unknown Expenses

646.72

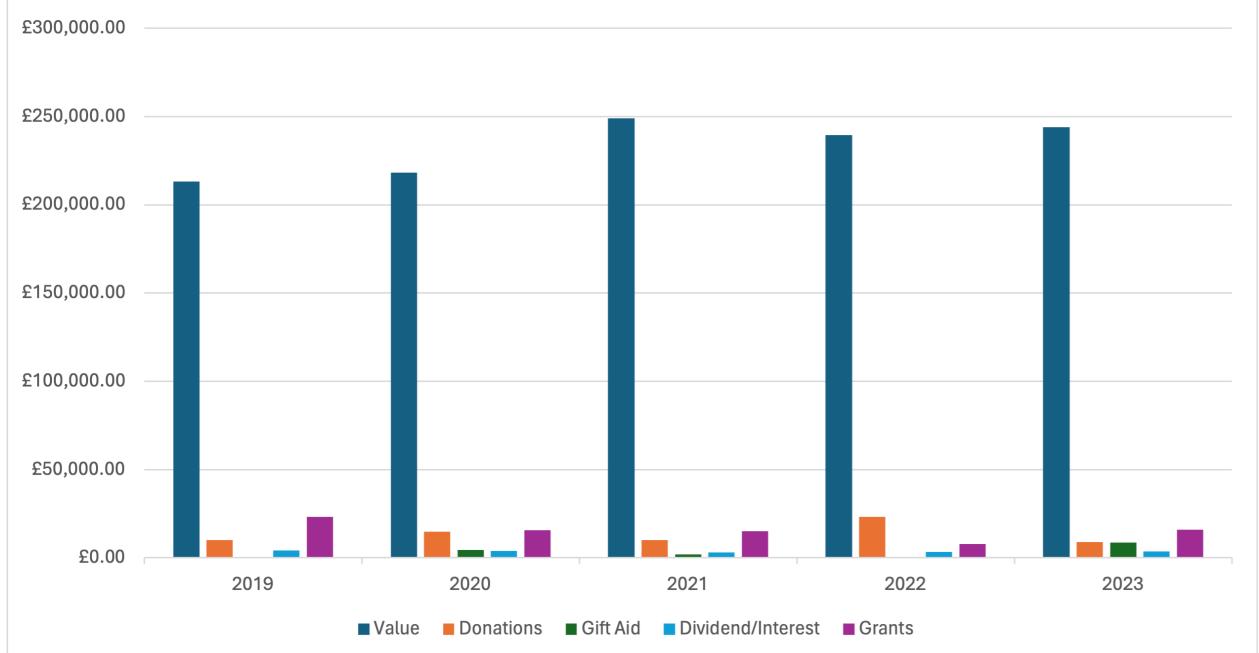
771.99

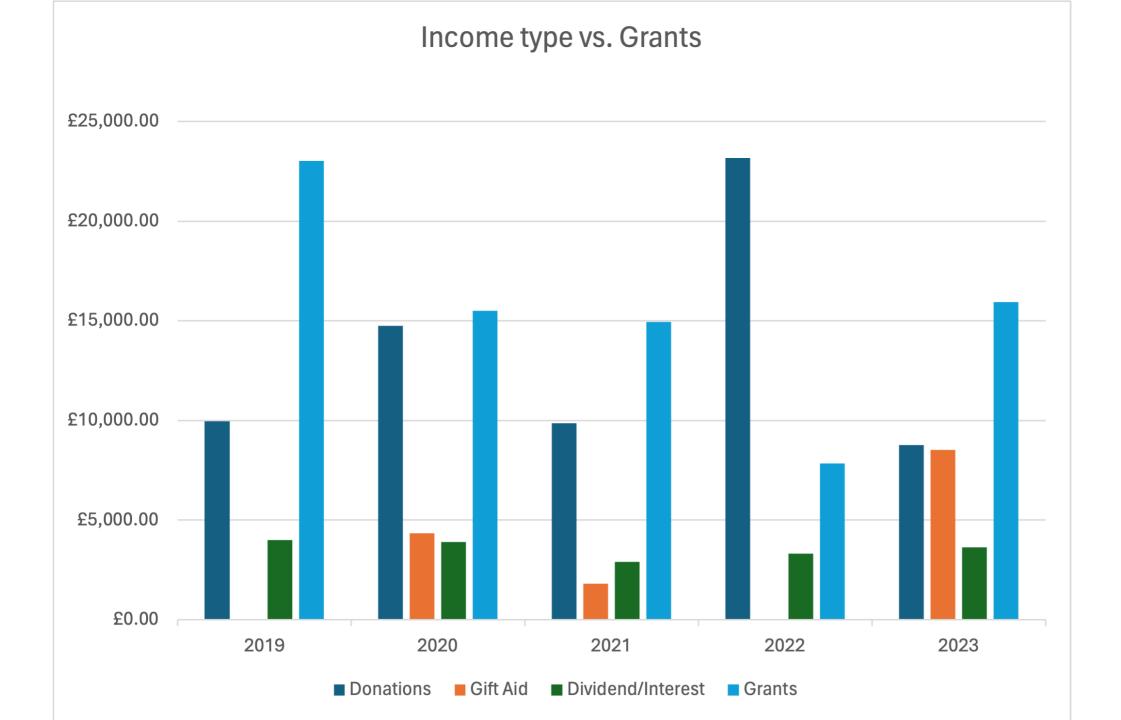
2,728.07

2023



Financial Overview





Income vs. Grants

